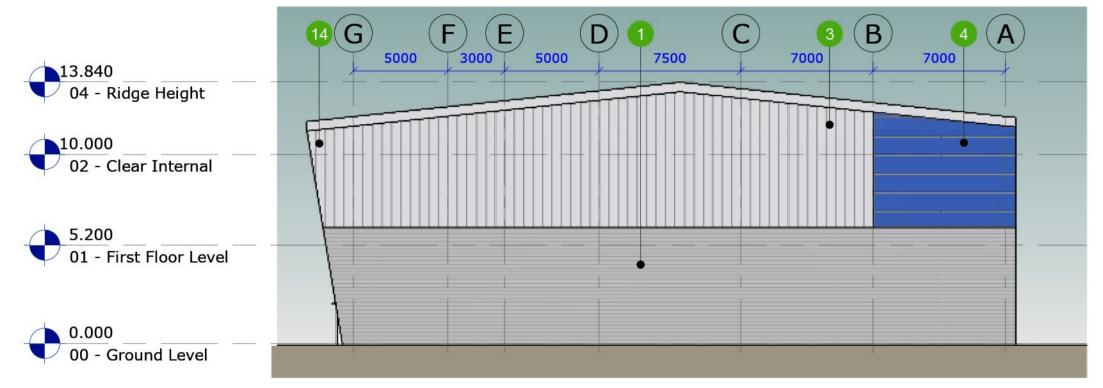


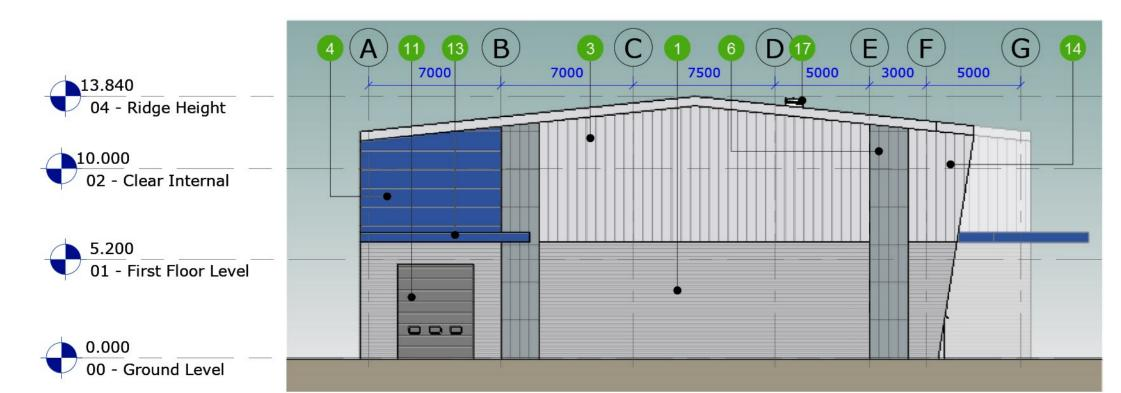
Proposed North Elevation Scale 1: 200



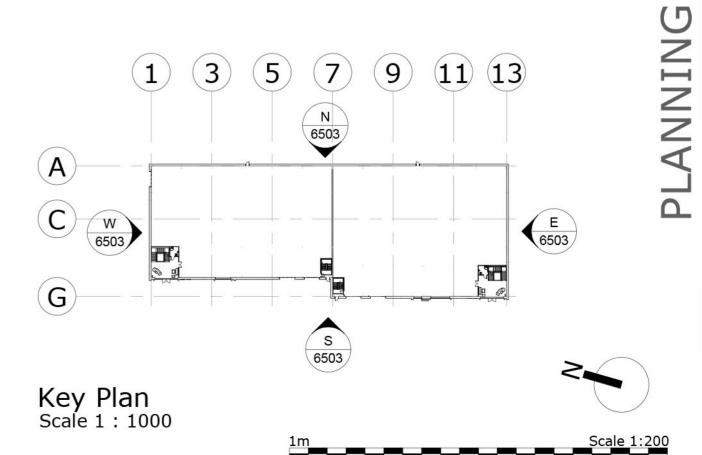
Proposed East Elevation Scale 1: 200

10 5 8000 2 11 7 12 8 8000 4 13 13.840 04 - Ridge Height 10.000 02 - Clear Internal 5.200 01 - First Floor Level E2 000 0 000 0.000 00 - Ground Level

Proposed South Elevation Scale 1: 200



Proposed West Elevation Scale 1: 200



© 2022 BE Design BUILL ENVICONMENT Design Partnership Newark Office: Fernwood Buisness Park, 14 Halifax Court, Newark, Nottinghamshire, NG24 3JP

t: +44 (0) 1636 850500 w: www.be design.co.uk

NOTES:

- 1. If this drawing has been received electronically it is the recipients responsibility to print the document to the correct scale.
- 2. All dimensions are in millimetres unless stated otherwise. It is recommended that information is not scaled off this drawing.
- This drawing should be read in conjunction with all other relevant drawings and specifications.

Schedule of Materials:

Trapezoidal horizontally laid cladding

Trapezoidal vertically laid cladding

Trisobuild seam vertically laid cladding

Flat horizontally laid feature cladding 1

Flat horizontally laid feature cladding 2

Rodeca cladding

Green wall

Profiled roof cladding system

Brise soleil

Curtain wall system

Level access

Personnel door

Level access door canopy

Canopy projection over office area

Cantilevered balcony

Translucent rooflight - 10%

Roof access hatch

Unit signage

SSUE	D04	TR	SJP	SJP	17/07/23
	P04	Project name updated			
	P03	EM	SJP	SJP	14/07/23
		Elevations updated in line with building plans			
	P02	EM	SJP	SJP	06/07/23
		Elevations and level heads udpdated			
	P01	EM	SJP	SJP	05/07/23
	P01	First issue			
	Rev	Drawn By:	Checked By:	Approved By:	Date:
		Amendments			
	Project: Bridge Point Weybridge				
Н	Title:				

Bridge Point Weybridge

Unit E Proposed Elevations

Project Code: Originator Vol / Code: Zone: Sheet Number: Role: Number:

WEYB BED Z5 EL DR A 6503

BRIDGE

